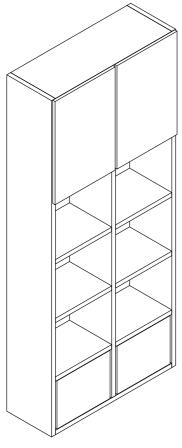
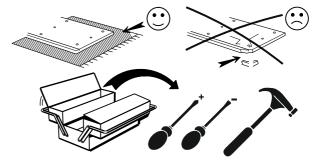


A 208 DOUBLE B.CASE









Assembly Instructions



Track Title		(inch)			(mm)			
	Piece	Thickness	Length	Width	Piece	Thick	Height	Most
A		1,18	89,76	17,32	2	30	2280	440
В		1,18	87,40	16,54	1	30	2220	420
С		1,18	35,83	17,32	2	30	910	440
D		1,18	17,32	16,54	4	30	440	420
E		1,18	17,32	16,34	6	30	440	415
F		0,71	27,56	18,50	2	18	700	470
G		0,71	17,09	16,34	2	18	434	415
н		0,31	88,07	18,27	2	8	2237	464

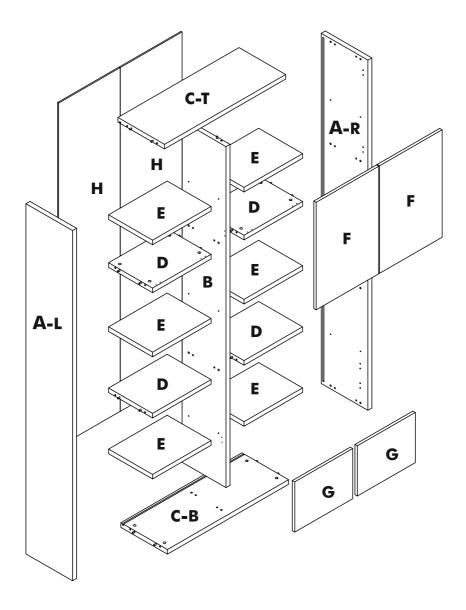
Accessories List

MNX 02	MNG - 01	PM - 01	BS - 01
	H H	07	
28 / piece	28 / piece	24 / piece	4 / piece
TS - 01	TS - 03	VD - 02 (3,5x25) mm	VD - 03 (3,5x18) mm
and the second s			Doman
4 / piece	4 / piece	14 / piece	44 / piece
KVL 01			
28 / niece			

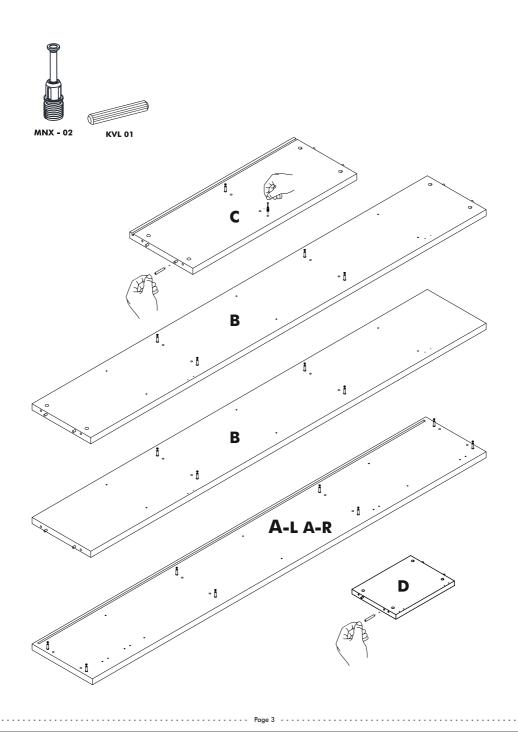
28 / piece

-

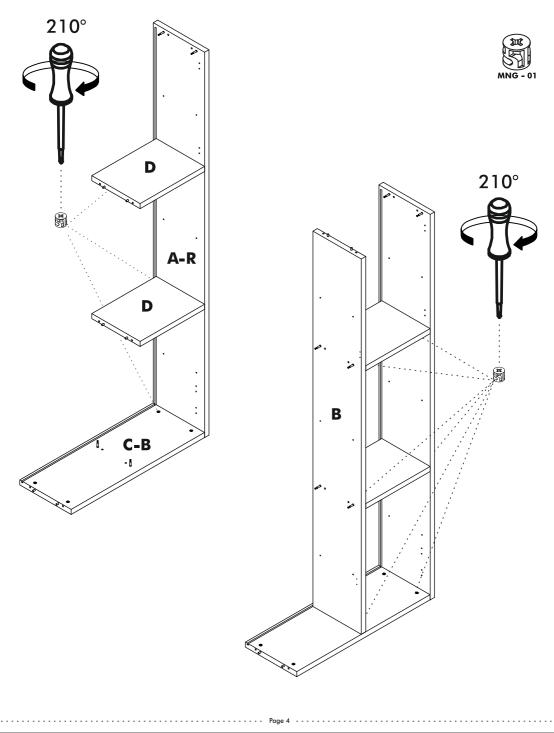


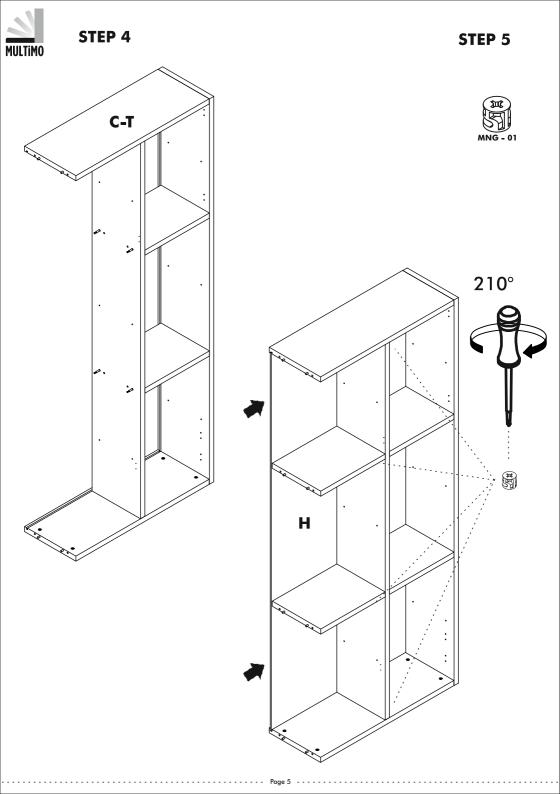




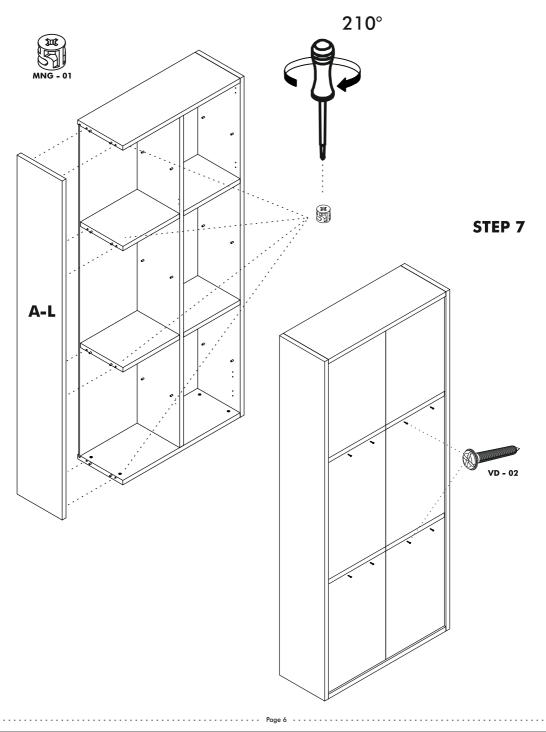




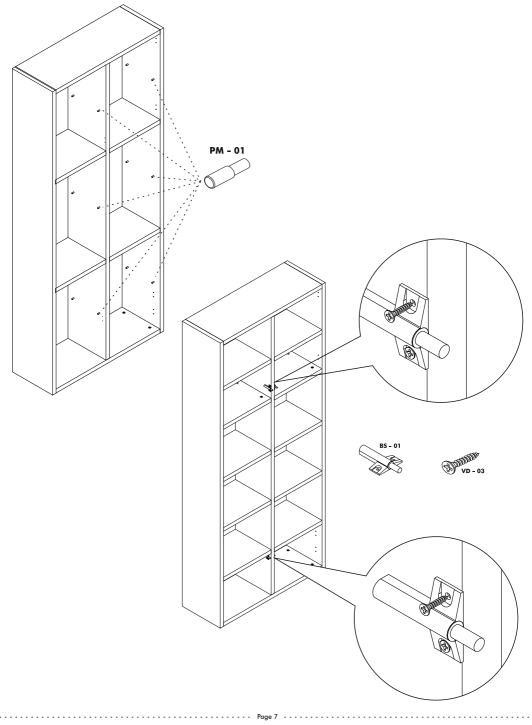






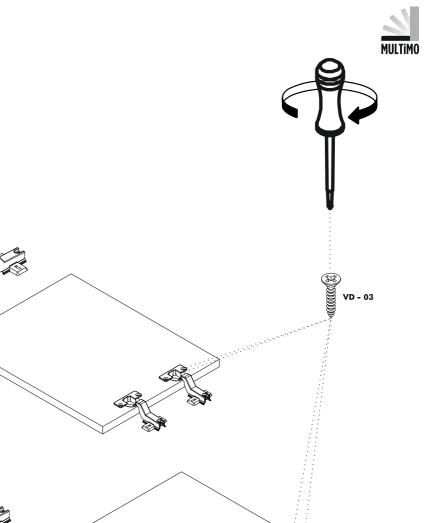


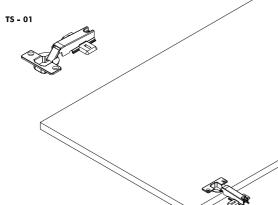




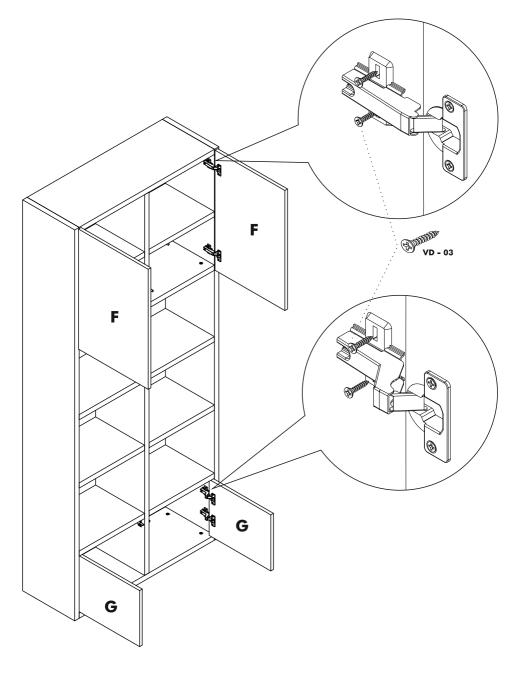


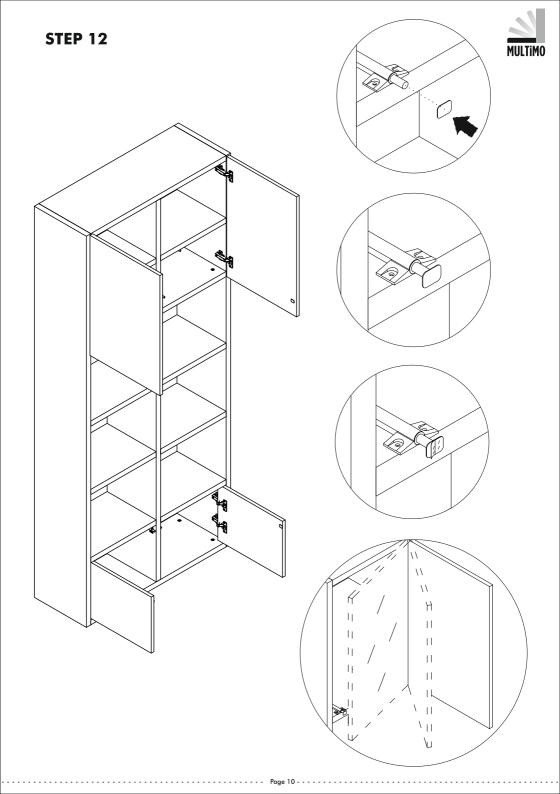
TS - 03











ATTENTION / HOW TO / READ ME / OWNER'S GUIDE



1. Unless an item is free standing, when mounting on a regular drywall, furniture must be fastened to wood or metal studs. Solid walls made of brick, concrete or similar materials are also acceptable. Do not mount furniture on to paper-mache or sheetrock like material without properly affixing it to stud.

2. For safety and longevity of the product you must periodically inspect the mounting and mechanical connections for integrity and tightness. Confirm that hardware remains properly affixed and connections are snug.

3. Unless noted otherwise on the product page, Wall Bed mattress thickness may not exceed 8 inch. Make sure to remove pillows and excess blankets before closing. This keeps mechanism free of obstructions and unnecessary stress.

4. Do not lean or rest heavy objects on sides or top of furniture. This may cause balance issues and compromise the integrity of your mounting connections.

5. Please use beds, desks and shelving as intended. Improper use may cause personal injury and damage to property.

6. With seasonal humidity change you must inspect interior and exterior of furniture.

7. Single, Twin, Twin XL beds accommodate the weight of one person, up to 250 lb. Exceeding recommended weight restrictions may lead to personal injury and property damage.

8. Before any un-mounting or disassembly please contact Multimo for technical support and instructions. Failure to properly detach wall bed may result in personal injury and property damage.

9. Some wall beds have legs that fully extend when open - be aware of where the leg is and will be.



Page 11



10. For Bunk Beds:

- a. Always use provided ladder when accessing top bunk.
- b. Be slow, careful and aware of surroundings when opening top bunk.
- c. Do not horseplay. Beds are to be slept on only.







305 West Ansin Blvd. , Hallandale Beach, Fl 33009 Tel: +1(855) 448 87 26 www.multimostore.com info@multimostore.com